

4 South Eagleville Road • Mansfield CT 06268 • Tel: (860) 429-3325 • Fax: (860) 429-3321 • Web: www.EHHD.org

Eastern Highlands Health District COVID-19 Update

DATE: 9/24/2021 TIME: 9:00 AM COMPLETED BY: A. Bloom

TOWN LEVEL DATA

TOWN	Andover	Ashford	Bolton	Chaplin	Columbia	Coventry	Mansfield	Non-student	Scotland ++	Tolland	Willington	EHHD Totals
Cumulative Cases	203	305	343	151	395	847	1,621		50	1,065	338	5,318
Change from last week	1	14	5	0	7	17	5	(5)	0	16	6	71
Two week change	5	22	14	2	10	29	12	(10)	0	26	15	135
Deaths	3	5	5	0	6	8	27	(27)	2	20	3	79

CONNECTICUT TOTALS (September 22, 2021)

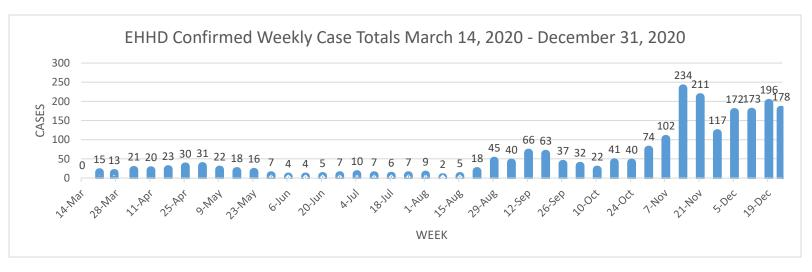
Number of cumulative cases	Change from last week	Change from two weeks	Current hospitalizations*	Two week change in hospitalizations	Deaths	
387,263	4,465	8955	282	-72	8,483	

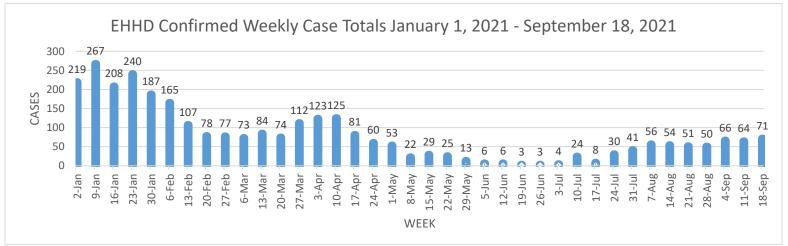
Data Sources: CTEDSS and CT DPH; cumulative town counts as of 9/22/2021; reporting period for two week town level case counts is 9/5/2021 through 9/18/2021.

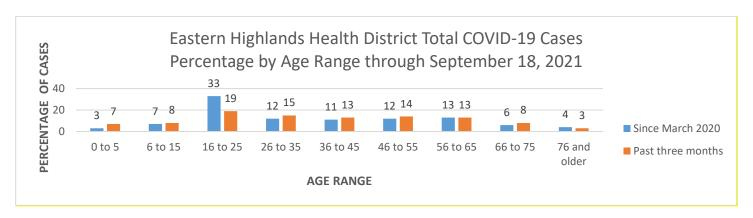
*Current (net) number of hospitalizations; it is not a cumulative count. ++ Scotland likely to be lower than actual positive cases due to residents using Baltic, North Windham and Hampton as a mailing address.

EHHD residents who received COVID-19 vaccine												
TOWN	Andover	Ashford	Bolton	Chaplin	Columbia	Coventry	Mansfield^	Scotland ++	Tolland	Willington	EHHD Totals	Connecticut Totals
Estimated pop.	3,236	4,255	4,884	2,239	5,379	12,407	25,487	1,672	14,618	5,864	80,041	3,631,470
Received 1 st dose COVID vaccine % of pop.	2,187 68%	2,712 64%	3,403 70%	1,335 60%	3,627 67%	8,306 67%	20,012 79%	938 56%	10,464 72%	3,530 60%	56,514 71%	69%
Fully vaccinated % of pop.	2,093 65%	2,573 60%	3,248 67%	1,252 56%	3,481 65%	7,948 64%	19,398 76%	886 53%	10,007 68%	3,335 57%	54,221 68%	64%
Fully vaccinated % 12-17	51%	57%	61%	53%	44%	55%	63%	36%	62%	49%	57%	**
Fully vaccinated % 18-24	63%	54%	62%	43%	59%	55%	82%	49%	78%	26%	74%	**
Fully vaccinated % 25-44	65%	57%	74%	54%	66%	69%	79%	41%	70%	69%	69%	69%
Fully vaccinated % age 45-64	70%	65%	66%	58%	68%	71%	79%	63%	75%	64%	71%	81%
Fully vaccinated % 65+	100%	100%	100%	100%	100%	100%	100%	100%	100%	100%	100%	90%

Data Source: Connecticut immunization registry CT DPH as of 9/22/2021. ^ Vaccination data for Mansfield includes current 9/22/2021 data from UCONN (https://coviddashboard.uconn.edu/) ++ See Scotland note above. **At this time the state vaccination numbers are not broken down into the same age groups as the town level data and cannot be reported here. NOTE: census estimates for 65 and older is likely low, resulting in 100% rates based on actual number of vaccines provided to this age group.







NOTE: All counts by town are cumulative and include confirmed cases and antigen-positive cases; counts can change from previous weeks due to the state reassigning a case to a different town once further information is gathered on the case, or due to lab reporting delays.