

4 South Eagleville Road • Mansfield CT 06268 • Tel: (860) 429-3325 • Fax: (860) 429-3321 • Web: www.EHHD.org

Eastern Highlands Health District COVID-19 Update

DATE: 8/22/2021 TIME: 10:00 AM COMPLETED BY: A. Bloom

TOWN LEVEL DATA

TOWN	Andover	Ashford	Bolton	Chaplin	Columbia	Coventry	Mansfield	Non-student	Scotland ++	Tolland	Willington	EHHD Totals
Cumulative Cases	195	264	312	139	364	802	1,573	0	45	1,003	307	5,004
Change from last week	1	4	2	4	3	10	7	(7)	1	13	7	52
Two week change	4	12	4	5	10	17	18	(16)	2	22	14	108
Deaths	3	5	5	0	6	8	27	(27)	2	19	3	78

CONNECTICUT TOTALS (August 18, 2021)

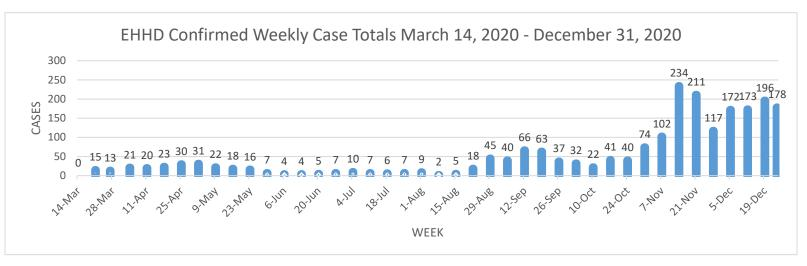
Number of cumulative cases	Change from last week	Change from two weeks	Current hospitalizations*	Two week change in hospitalizations	Deaths		
365,425	4,131	8,080	344	189	8,330		

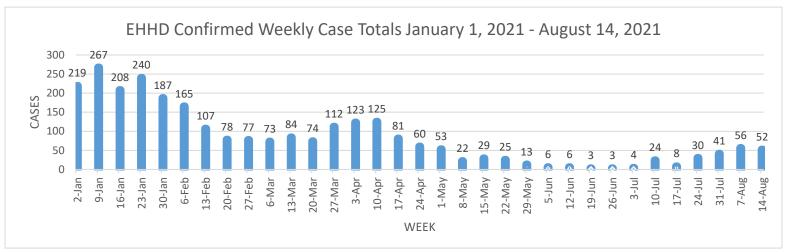
Data Sources: CTEDSS and CT DPH; cumulative town counts as of 08/18/2021; reporting period for two week town level case counts is 8/1/2021 through 8/14/2021.

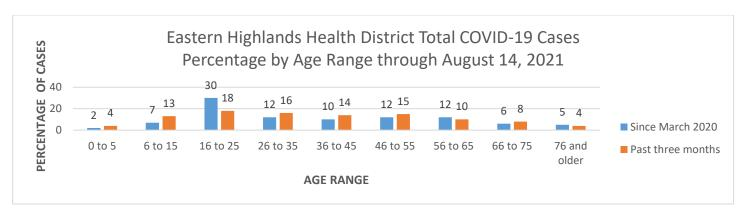
*Current (net) number of hospitalizations; it is not a cumulative count. ++ Scotland likely to be lower than actual positive cases due to residents using Baltic, North Windham and Hampton as mailing address.

windnam and Hampton as mailing address.												
EHHD residents who received COVID-19 vaccine												
TOWN	Andover	Ashford	Bolton	Chaplin	Columbia	Coventry	Mansfield^	Scotland ++	Tolland	Willington	EHHD Totals	Connecticut Totals
Estimated pop.	3,236	4,255	4,884	2,239	5,379	12,407	25,487	1,672	14,618	5,864	80,041	3,631,470
Received 1st dose COVID vaccine % of pop.	2,118 65%	2,626 62%	3,310 68%	1,274 57%	3,533 66%	8,040 65%	9,231 36%	895 54%	10,146 69%	3,415 58%	44,588 56%	66%
Fully vaccinated % of pop.	2,018 62%	2,503 59%	3,157 65%	1,188 53%	3,360 62%	7,642 62%	8,709 34%	839 50%	9,674 66%	3,229 55%	42,319 53%	61%
Fully vaccinated % 12-17	44%	53%	54%	42%	38%	49%	58%	32%	57%	45%	51%	**
Fully vaccinated % age 45-64	69%	64%	65%	56%	66%	69%	77%	59%	73%	62%	69%	77%
Fully vaccinated % 65+	100%	100%	100%	100%	100	100%	100%	99%	100%	100%	100%	87%

Data Source: Connecticut immunization registry CT DPH as of 8/18/2021. ^Mansfield total % fully vaccinated likely low due to significant UCONN student population counted in town census that uses hometown for vaccination data reporting; population based on 2019 census. ++ See Scotland note above. **At this time the state vaccination numbers are not broken down into the same age groups as the town level data and cannot be reported here. NOTE: census estimates for 65 and older is likely low, resulting in 100% rates based on actual number of vaccines provided to this age group.







NOTE: All counts by town are cumulative and include confirmed cases and antigen-positive cases; counts can change from previous weeks due to the state reassigning a case to a different town once further information is gathered on the case, or due to lab reporting delays.