

4 South Eagleville Road • Mansfield CT 06268 • Tel: (860) 429-3325 • Fax: (860) 429-3321 • Web: www.EHHD.org

## Eastern Highlands Health District COVID-19 Update

DATE: 8/13/2021 TIME: 8:00 AM COMPLETED BY: A. Bloom

IOWN LEVEL DATA												
TOWN	Andover	Ashford	Bolton	Chaplin	Columbia	Coventry	Mansfield	Non-student	Scotland ++	Tolland	Willington	EHHD Totals
Cumulative Cases	194	261	310	138	363	789	1,567		43	989	300	4,954
Change from last week	3	7	2	1	7	7	11	(8)	1	9	8	56
Two week change	5	10	5	1	12	13	24	(20)	2	11	14	97
Deaths	3	4	5	0	6	8	27	(27)	2	19	3	77

## **TOWN LEVEL DATA**

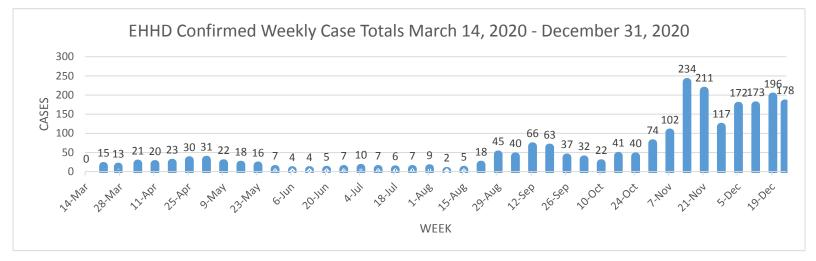
## CONNECTICUT TOTALS (August 11, 2021)

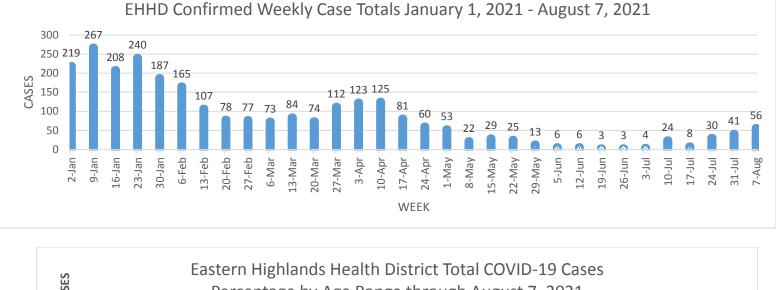
Number of cumulative	Change from last	Change from two	Current	Two week change in	Deaths	
cases	week	weeks	hospitalizations*	hospitalizations		
361,294	3,949	7,450	247	135	8,307	

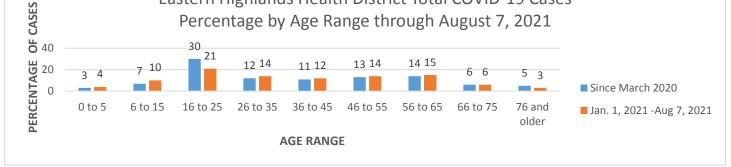
Data Sources: CTEDSS and CT DPH; cumulative town counts as of 08/11/2021; reporting period for two week town level case counts is 7/25/2021 through 8/7/2021. \*Current (net) number of hospitalizations; it is not a cumulative count. ++ Scotland likely to be lower than actual positive cases due to residents using Baltic, North Windham and Hampton as mailing address.

EHHD residents who received COVID-19 vaccine												
TOWN	Andover	Ashford	Bolton	Chaplin	Columbia	Coventry	Mansfield^	Scotland ++	Tolland	Willington	EHHD Totals	Connecticut Totals
Estimated pop.	3,236	4,255	4,884	2,239	5,379	12,407	25,487	1,672	14,618	5,864	80,041	3,631,470
Received 1 <sup>st</sup> dose COVID vaccine % of pop.	2,105 65%	2,601 61%	3,288 67%	1,267 57%	3,508 65%	7,972 64%	9,182 36%	887 53%	10,094 69%	3,394 58%	44,298 55%	65%
Fully vaccinated % of pop.	2,003 62%	2,488 58%	3,122 64%	1,179 53%	3,337 62%	7,575 61%	8,652 34%	836 50%	9,609 66%	3,211 55%	42,012 53%	60%
Fully vaccinated % 12-17	42%	52%	59%	41%	36%	46%	56%	32%	56%	43%	50%	**
Fully vaccinated % age 45-64	69%	64%	64%	56%	66%	68%	77%	59%	73%	62%	69%	77%
Fully vaccinated % 65+	100%	100%	100%	99%	100	100%	100%	98%	100%	100%	100%	87%

Data Source: Connecticut immunization registry CT DPH as of 8/11/2021. ^Mansfield total % fully vaccinated likely low due to significant UCONN student population counted in town census that uses hometown for vaccination data reporting; population based on 2019 census. ++ See Scotland note above. \*\*At this time the state vaccination numbers are not broken down into the same age groups as the town level data and cannot be reported here. NOTE: census estimates for 65 and older is likely low, resulting in 100% rates based on actual number of vaccines provided to this age group.







NOTE: All counts by town are cumulative and include confirmed cases and antigen-positive cases; counts can change from previous weeks due to the state reassigning a case to a different town once further information is gathered on the case, or due to lab reporting delays.

Preventing Illness & Promoting Wellness for Communities In Eastern Connecticut Andover • Ashford • Bolton • Chaplin • Columbia • Coventry • Mansfield • Scotland • Tolland • Willington