

4 South Eagleville Road • Mansfield CT 06268 • Tel: (860) 429-3325 • Fax: (860) 429-3321 • Web: www.EHHD.org

Eastern Highlands Health District COVID-19 Update

DATE: 06/18/2021 TIME: 8:00 AM COMPLETED BY: A. Bloom

TOWN LEVEL DATA												
TOWN	Andover	Ashford	Bolton	Chaplin	Columbia	Coventry	Mansfield	Non-student	Scotland ++	Tolland	Willington	EHHD Totals
Cumulative Cases	182	247	295	132	344	761	1,529		42	962	283	4,777
Change from last week	0	0	2	0	0	1	0	(0)	0	0	1	4
Two week change	0	0	5	0	0	2	2	(2)	0	0	1	10
Deaths	3	4	5	0	6	8	27	(27)	2	19	3	77

TOWN LEVEL DATA

CONNECTICUT TOTALS (June 17, 2021)

Number of cumulative cases	Change from last week	Change from two weeks	Current hospitalizations	Two week change in hospitalizations	Deaths	
348,595	276	847	37	-52	8,266	

Data Source: CTEDSS and CT DPH; cumulative town counts as of 06/17/2021; reporting period for two week town level case counts is 5/30/2021 through 6/12/2021 *This is the current (net) number of hospitalizations. It is not a cumulative count. ++ Likely to be lower than actual resident positive cases due to residents using Baltic, North Windham and Hampton as mailing address. NOTE: All counts by town are cumulative and include confirmed cases and antigen-positive cases; counts can change from previous weeks due to the state reassigning a case to a different town once further information is gathered on the case, or due to lab reporting delays.

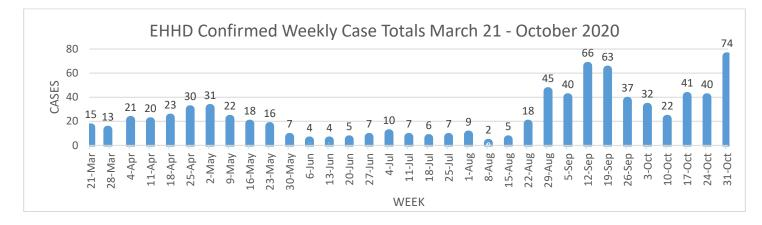
EHHD residents who received a first dose of COVID-19 vaccine											
TOWN	Andover	Ashford	Bolton	Chaplin	Columbia	Coventry	Mansfield	Scotland ++	Tolland	Willington	EHHD Totals
Estimated pop.	3,236	4,255	4,884	2,239	5,379	12,407	25,487	1,672	14,618	5,864	80,041
Received 1 st dose COVID vaccine % of pop.	1,999 62%	2,473 58%	3,148 64%	1,163 52%	3,344 62%	7,575 61%	8,728 34%	830 50%	9,642 66%	3,214 55%	42,116 53%
Fully vaccinated % of pop.	1,831 57%	2,295 54%	2,908 60%	1,068 48%	3,076 57%	6,937 56%	8,048 32%	773 46%	8,863 61%	2,966 51%	38,765 48%

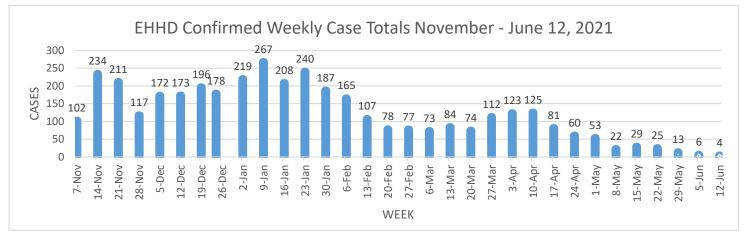
Source: Connecticut immunization registry CT DPH as of 06/16/2021; population based on 2019 census

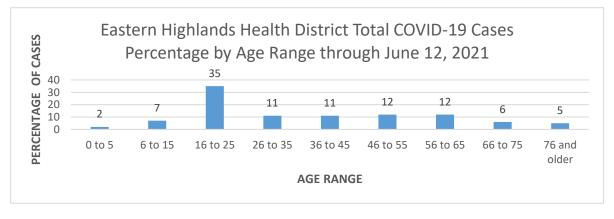
Page 1 of 2

Recent EHHD News:

- The EHHD is hosting a series of pop-up and walk-up vaccination clinics. No appointments necessary. Go to our website at www.ehhd.org for times and locations.
- The weekly case count on the below chart indicates down word trend in the past 10 weeks. Follow this link for more town level data: https://portal.ct.gov/Coronavirus/COVID-19-Data-Tracker







NOTE: For the top two charts, counts can change from week to week due to the state reassigning a case to a different town once further information is gathered on the case or lab reporting delays. The bottom chart may not equal 100% due to rounding.

Page 2 of 2

Preventing Illness & Promoting Wellness for Communities In Eastern Connecticut Andover • Ashford • Bolton • Chaplin • Columbia • Coventry • Mansfield • Scotland • Tolland • Willington