

4 South Eagleville Road • Mansfield CT 06268 • Tel: (860) 429-3325 • Fax: (860) 429-3321 • Web: www.EHHD.org

Eastern Highlands Health District COVID-19 Update

DATE: 06/11/2021 TIME: 9:00 AM COMPLETED BY: A. Bloom

TOWN LEVEL DATA												
TOWN	Andover	Ashford	Bolton	Chaplin	Columbia	Coventry	Mansfield	Non-student	Scotland ++	Tolland	Willington	EHHD Totals
Cumulative Cases	182	247	291	132	345	760	1,526		42	962	282	4,769
Change from last week	0	0	3	0	0	1	2	(2)	0	0	0	6
Two week change	0	0	5	0	0	4	7	(6)	0	2	1	19
Deaths	3	4	5	0	6	8	27	(27)	2	19	3	77

TOWN LEVEL DATA

CONNECTICUT TOTALS (June 10, 2021)

Number of cumulative cases	Change from last week	Change from two weeks	Current hospitalizations	Two week change in hospitalizations	Deaths	
348,319	571	1,182	71	-52	8,260	

Data Source: CTEDSS and CT DPH; cumulative town counts as of 06/10/2021; reporting period for two week town level case counts is 5/23/2021 through 6/05/2021 *This is the current (net) number of hospitalizations. It is not a cumulative count. ++ Likely to be lower than actual resident positive cases due to residents using Baltic, North Windham and Hampton as mailing address. NOTE: All counts by town are cumulative and include confirmed cases and antigen-positive cases; counts can change from previous weeks due to the state reassigning a case to a different town once further information is gathered on the case, or due to lab reporting delays.

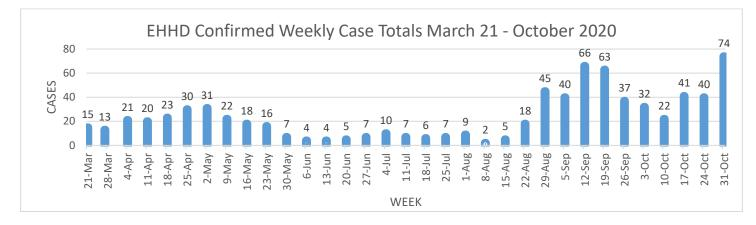
EHHD residents who received a first dose of COVID-19 vaccine											
TOWN	Andover	Ashford	Bolton	Chaplin	Columbia	Coventry	Mansfield	Scotland ++	Tolland	Willington	EHHD Totals
Estimated pop.	3,236	4,255	4,884	2,239	5,379	12,407	25,487	1,672	14,618	5,864	80,041
Received 1 st dose COVID vaccine % of pop.	1,978 61%	2,449 56%	3,121 64%	1,143 51%	3,321 62%	7,489 60%	8,662 34%	820 49%	9,570 65%	3,184 54%	41,737 52%
Fully vaccinated % of pop.	1,769 55%	2,208 52%	2,832 58%	1,035 46%	2,992 56%	6,715 54%	7,772 30%	762 46%	8,515 58%	2,849 49%	37,449 47%

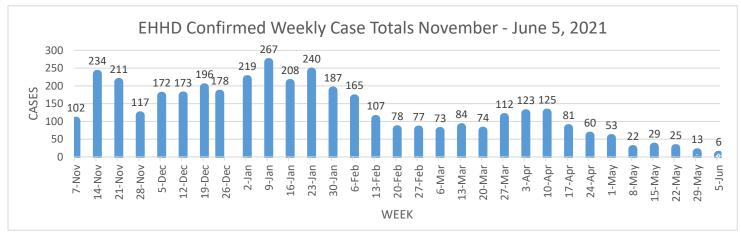
Source: Connecticut immunization registry CT DPH as of 06/9/2021; population based on 2019 census

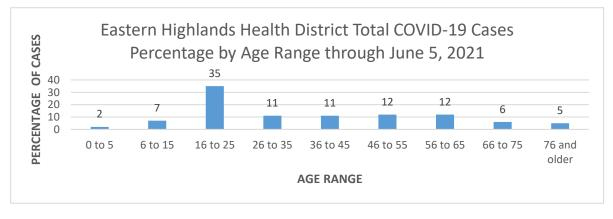
Note: The Mansfield and EHHD vaccination coverage total figures are influenced by the UConn student population of approximately 16,000. The vaccine coverage percentage is likely higher for the non-student population.

Recent EHHD News:

- The EHHD is hosting a series of pop-up and walk-up vaccination clinics. No appointments necessary. Go to our website at www.ehhd.org for times and locations.
- The weekly case count on the below chart indicates down word trend in the past 9 weeks. Follow this link for more town level data: <u>https://portal.ct.gov/Coronavirus/COVID-19-Data-Tracker</u>







NOTE: For the top two charts, counts can change from week to week due to the state reassigning a case to a different town once further information is gathered on the case or lab reporting delays. The bottom chart may not equal 100% due to rounding.

Page 2 of 2

Preventing Illness & Promoting Wellness for Communities In Eastern Connecticut Andover • Ashford • Bolton • Chaplin • Columbia • Coventry • Mansfield • Scotland • Tolland • Willington