

4 South Eagleville Road • Mansfield CT 06268 • Tel: (860) 429-3325 • Fax: (860) 429-3321 • Web: www.EHHD.org

## **Eastern Highlands Health District COVID-19 Update**

DATE: 10/01/2021 TIME: 8:00 AM COMPLETED BY: A. Bloom

## **TOWN LEVEL DATA**

TOWN	Andover	Ashford	Bolton	Chaplin	Columbia	Coventry	Mansfield	Non-student	Scotland ++	Tolland	Willington	EHHD Totals
Cumulative Cases	203	308	344	151	401	854	1,630		51	1,079	342	5,363
Change from last week	1	7	4	0	7	6	12	(12)	1	11	4	53
Two week change	2	21	9	2	14	23	16	(16)	1	28	11	127
Deaths	3	5	5	0	6	8	27	(27)	2	20	3	79

**CONNECTICUT TOTALS (September 29, 2021)** 

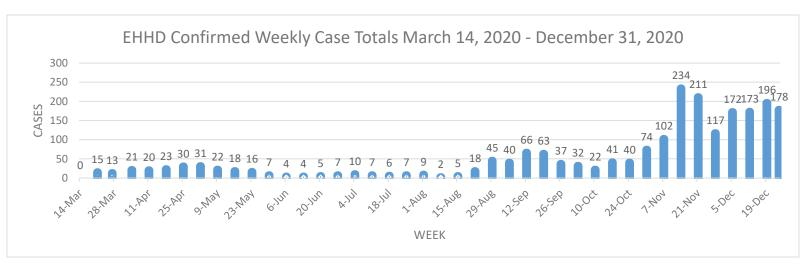
Number of cumulative cases	Change from last week	Change from two weeks	Current hospitalizations*	Two week change in hospitalizations	Deaths	
390,345	3,082	7,547	234	-91	8,629	

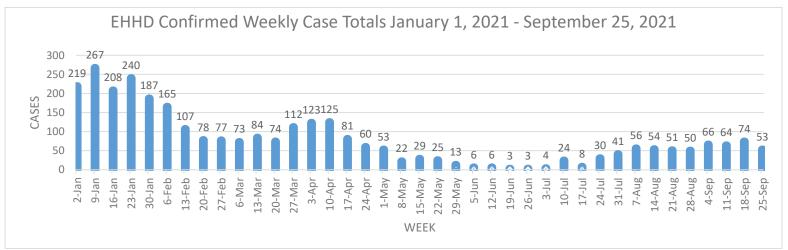
Data Sources: CTEDSS and CT DPH; cumulative town counts as of 9/29/2021; reporting period for two week town level case counts is 9/12/2021 through 9/25/2021.

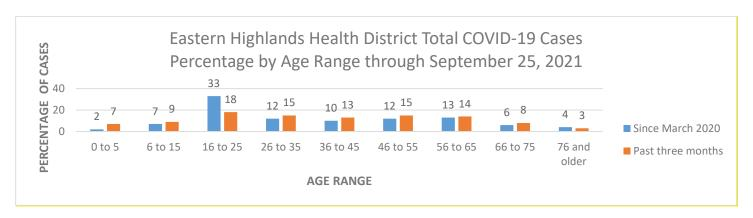
\*Current (net) number of hospitalizations; it is not a cumulative count. ++ Scotland likely to be lower than actual positive cases due to residents using Baltic, North
Windham and Hampton as a mailing address.

EHHD residents who received COVID-19 vaccine												
TOWN	Andover	Ashford	Bolton	Chaplin	Columbia	Coventry	Mansfield^	Scotland ++	Tolland	Willington	EHHD Totals	Connecticut Totals
Estimated pop.	3,236	4,255	4,884	2,239	5,379	12,407	25,487	1,672	14,618	5,864	80,041	3,631,470
Received 1 <sup>st</sup> dose COVID vaccine % of pop.	2,202 68%	2,732 64%	3,415 70%	1,342 60%	3,642 68%	8,349 67%	20,078 79%	940 56%	10,510 72%	3,541 60%	56,751 71%	70%
Fully vaccinated % of pop.	2,109 65%	2,596 61%	3,265 67%	1,259 56%	3,489 65%	7,996 64%	19,452 76%	893 53%	10,053 69%	3,359 57%	54,471 68%	65%
Fully vaccinated % 12-17	52%	57%	63%	53%	45%	56%	64%	37%	65%	49%	58%	**
Fully vaccinated % 18-24	64%	55%	62%	44%	60%	56%	82%	49%	78%	26%	74%	**
Fully vaccinated % 25-44	65%	58%	75%	55%	66%	70%	79%	43%	71%	70%	70%	70%
Fully vaccinated % age 45-64	71%	66%	67%	58%	68%	71%	79%	63%	75%	64%	71%	81%
Fully vaccinated % 65+	100%	100%	100%	100%	100%	100%	100%	100%	100%	100%	100%	90%

Data Source: Connecticut immunization registry CT DPH as of 9/29/2021. ^ Vaccination data for Mansfield includes current 9/29/2021 data from UCONN (https://coviddashboard.uconn.edu/) ++ See Scotland note above. \*\*At this time the state vaccination numbers are not broken down into the same age groups as the town level data and cannot be reported here. NOTE: census estimates for 65 and older is likely low, resulting in 100% rates based on actual number of vaccines provided to this age group.







NOTE: All counts by town are cumulative and include confirmed cases and antigen-positive cases; counts can change from previous weeks due to the state reassigning a case to a different town once further information is gathered on the case, or due to lab reporting delays.