

4 South Eagleville Road • Mansfield CT 06268 • Tel: (860) 429-3325 • Fax: (860) 429-3321 • Web: www.EHHD.org

Eastern Highlands Health District COVID-19 Update

DATE: 12/4/2021 TIME: 8:00 AM COMPLETED BY: A. Bloom

| TOWN | Andover | Ashford | Bolton | Chaplin | Columbia | Coventry | Mansfield | Non-student | Scotland ++ | Tolland | Willington | EHHD Totals |
|--------------------------|---------|---------|--------|---------|----------|----------|-----------|-------------|-------------|---------|------------|----------------|
| Cumulative Cases | 227 | 351 | 357 | 180 | 463 | 976 | 1,716 | | 59 | 1,191 | 394 | 5,914 |
| Change from last week | 8 | 10 | 8 | 7 | 10 | 21 | 25 | (23) | 2 | 15 | 11 | 117 |
| Two week change | 10 | 21 | 11 | 14 | 19 | 40 | 41 | (35) | 2 | 30 | 16 | 204 |
| Deaths | 4 | 5 | 6 | 0 | 6 | 8 | 28 | (28) | 2 | 20 | 3 | 82 |

TOWN LEVEL DATA

CONNECTICUT TOTALS (December 1, 2021)

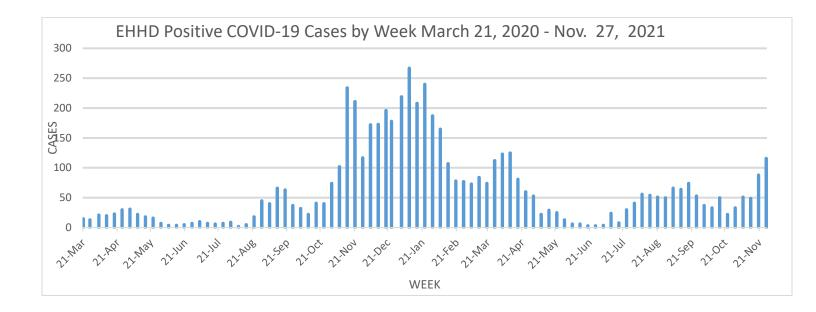
| Number of cumulative | Change from last | Change from two | Current | Two week change in | Deaths | |
|----------------------|------------------|-----------------|-------------------|--------------------|--------|--|
| cases | week | weeks | hospitalizations* | hospitalizations | | |
| 418,473 | 5,939 | 12,354 | 414 | 173 | 8,909 | |

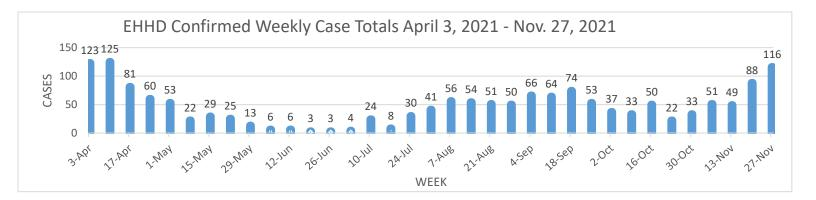
Data Sources: CTEDSS and CT DPH; cumulative town counts as of 12/1/2021; reporting period for two week town level case counts is 11/14/2021 through 11/27/2021. *Current (net) number of hospitalizations; it is not a cumulative count. ++ Scotland likely to be lower than actual positive cases due to residents using Baltic, North Windham and Hampton as a mailing address.

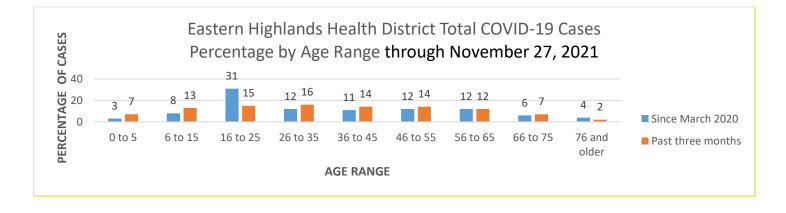
| EHHD residents who received COVID-19 vaccine | | | | | | | | | | | | |
|--|--------------|--------------|--------------|--------------|--------------|--------------|---------------|-------------|---------------|--------------|---------------|-----------------------|
| TOWN | Andover | Ashford | Bolton | Chaplin | Columbia | Coventry | Mansfield^ | Scotland ++ | Tolland | Willington | EHHD Totals | Connecticut Totals |
| Estimated pop. | 3,236 | 4,255 | 4,884 | 2,239 | 5,379 | 12,407 | 25,487 | 1,672 | 14,618 | 5,864 | 80,041 | 3,631,470 |
| Received 1 st dose COVID vaccine % of pop. | 2,314 72% | 2,886 68% | 3,672 75% | 1,427 64% | 3,903 73% | 9,056 73% | 21,451 84% | 998 60% | 11,356 78% | 3,782 65% | 60,845 76% | 74% |
| Fully vaccinated % of pop. | 2,161 67% | 2,671 63% | 3,359 69% | 1,330 59% | 3,597 67% | 8,324 67% | 20,342 80% | 936 56% | 10,411 71% | 3,489 60% | 56,620 71% | 67% |
| Initiated vaccine % 5-11 | 12% | 16% | 27% | 10% | 21% | 27% | 35% | 14% | 27% | 17% | 25% | 24% |
| Fully vaccinated % 12-17 | 54% | 62% | 66% | 63% | 49% | 58% | 76% | 40% | 68% | 52% | 63% | ** |
| Fully vaccinated % 18-24 | 66% | 55% | 63% | 47% | 61% | 59% | 86% | 53% | 80% | 29% | 78% | ** |
| Fully vaccinated % 25-44 | 68% | 60% | 79% | 58% | 70% | 74% | 81% | 46% | 75% | 73% | 73% | 74% |
| Fully vaccinated % age 45-64 | 72% | 68% | 69% | 61% | 70% | 74% | 80% | 65% | 77% | 66% | 73% | 83% |
| Fully vaccinated % 65+ | 100% | 100% | 100% | 100% | 100% | 100% | 100% | 100% | 100% | 100% | 100% | 90% |

Data Source: Connecticut immunization registry CT DPH as of 12/1/2021. ^ Vaccination data for Mansfield includes current 12/1/2021 data from UCONN (https://coviddashboard.uconn.edu/) ++ See Scotland note above. **At this time the state vaccination numbers are not broken down into the same age groups as the town level data and cannot be reported here. NOTE: census estimates for 65 and older is likely low, resulting in 100% rates based on actual number of vaccines provided to this age group.

Preventing Illness & Promoting Wellness for Communities In Eastern Connecticut Andover • Ashford • Bolton • Chaplin • Columbia • Coventry • Mansfield • Scotland • Tolland • Willington







NOTE: All counts by town are cumulative and include confirmed cases and antigen-positive cases; counts can change from previous weeks due to the state reassigning a case to a different town once further information is gathered on the case, or due to lab reporting delays.

Preventing Illness & Promoting Wellness for Communities In Eastern Connecticut Andover • Ashford • Bolton • Chaplin • Columbia • Coventry • Mansfield • Scotland • Tolland • Willington